COUNTY SNAPSHOT Clark,



General

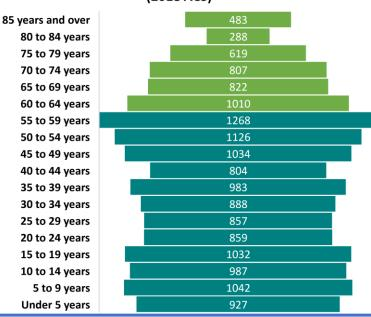
Total Population 2019 Estimate: 15,41 60+ Population: 4,212 27.28% of Total Pop.

Economic and Social Need Factors: (Out of 60+ Pop)

75+ Population: 33.19% 85+ Population: 10.21% 60+ Minority Population: 1.95% 60+ Population in Poverty: 4.53% 60+ Population Living Alone: 21.25% 60+ Rural Population: 0.62%

*Source *Source: Illinois Department on Aging Population Estimates for Fiscal Year 22

Clark County Population Pyramid (2018 ACS)

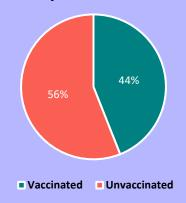


Covid-19

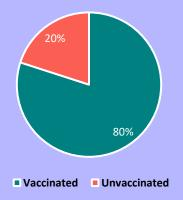
Covid-19 Mortality Rate: 139.6 Vaccination Rate: 44.00% 65+ Vaccination Rate: 79.98%

*Source: Illinois Department of Public Health Covid-19 Data

Total Pop Vaccination Status



65+ Pop Vaccination Status



Social Isolation

Risk of Social Isolation: 39.5%

FY21 SERVICE DATA

Nutrition

Home Delivered Meals:

11,318 Meals 90 Older Adults

Congregate Meals:

286 Meals 14 Older Adults



Legal Assistance

138 Units 9 Older Adults



Information & Assistance

2,333 Units 469 Older Adults



Caregiver Advisory

Family Caregivers Serving Older Adults:

43 Units 6 Caregivers

Older Family Caregivers Serving Children:

55 Units5 Caregivers



42 Intakes



